Intro to SIB & Mansa^x Q2 2024



Regulated by the Capital Markets Authority

About SIB



Regulated by the Capital Markets Authority

Standard Investment Bank

One of Kenya's Largest Indigenous Investment Banks



Our client base includes governments, fund managers, corporations, financial institutions, high-net-worth individuals and retail investors

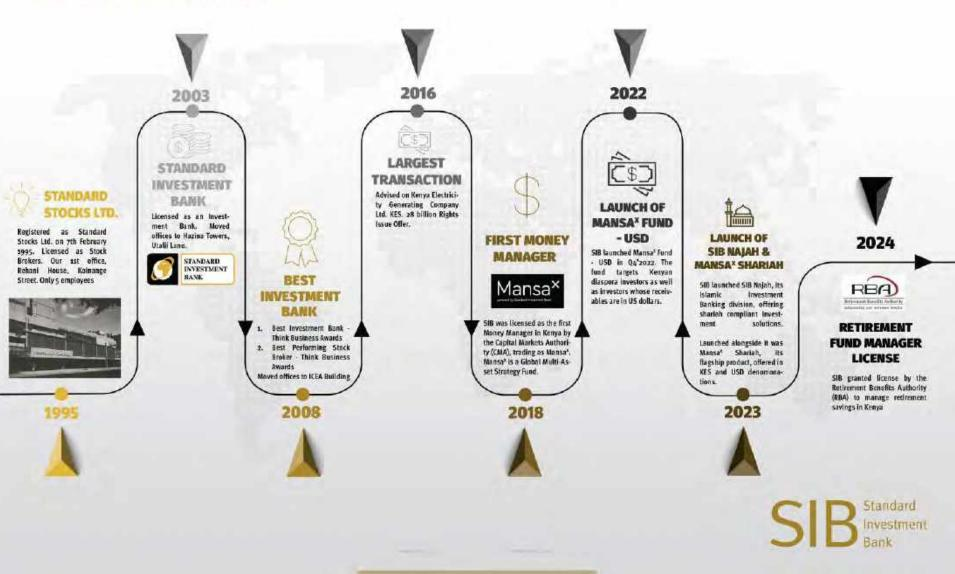


Regulated by the Capital Markets Authority



Members of the Nairobi Securities Exchange, Kenya Association of Stockbrokers & Investment Banks And an Authorized Central Depository Agent of the Central Depository & Settlement Corporation





Our Products & Services

| Equities | Our equities arm trades in companies' stocks and derivatives. SIB was the first institution to execute the first derivatives futures trades in the market in July 2019 |
|----------------------------------|---|
| Fixed Income | SIB's Fixed Income department trades in fixed income products for local and foreign institutional investors. We focus mainly on government bonds, Eurobonds, corporate bonds and treasury bills |
| Corporate Finance | Our team works with Kenya's largest public and private institutions to inform their strategic growth, structure their balance sheets, raise capital & restructure their enterprises |
| Research | SIB undertakes rigorous due diligence in order to provide insight and clarity on investment opportunities to investors. Our reports comprise evening daily trading briefs, fixed income wraps, weekly equity markets reports, monthly & quarterly reports, etc. |
| Global Markets | Our Global Markets department offers exposure to global financial instruments such as the worlds major currencies, precious metals, commodities, global stock indices and selected single stocks from around the world. This is done through various funds domiciled within this unit. The department also creates FX hedging solutions for our corporate clients. |
| Islamic Investment Banking | SIB Najah is the Islamic Investment Banking division of Standard Investment Bank. It specialises in providing Shariah-compliant investment solutions to the market, encompassing Investment Banking, Investment Management, Securities Trading, and Corporate Finance services. The clientele includes retail investors, institutional investors, corporations, and high net worth individuals. |

Highlights



Over 60 successfully closed project transactions worth **KES 200 Billion**



IPOs, Bonds Issuance, Private Placements: Advised on 25BN Public Infrastructure Bond Offer – Kenya Electric Generating Company

Advised on 1BN ABC Bank Bond

Rights Issues:

Involved in 20 Rights Issues including Financial Services, Banking & Insurance, Aviation, Utilities & Hospitality

Takeovers & Mergers:

De-listings including KWAL, Unilever Kenya Ltd, WPP Scangroup, Access Kenya, National Bank

Business Valuations:

Kenol-Kobil, NKCC, KWAL, TOL Gases, Nakasero Hospital **ESPOS** including KCB, KWAL, Jamii Bora Bank

Re-structuring Advisory: LAPTRUST, CPF, Kenya Power, SMEP




www.srit.cd.kr

What is Mansa^x?



Regulated by the Capital Markets Authority

What is Mansa^x?



It's a **Multi Asset Strategy Fund** with a long/short trading model that invests in financial instruments both local and global with the primary objective of creating **capital growth** for its investors.

The fund exists in KES & USD Options.

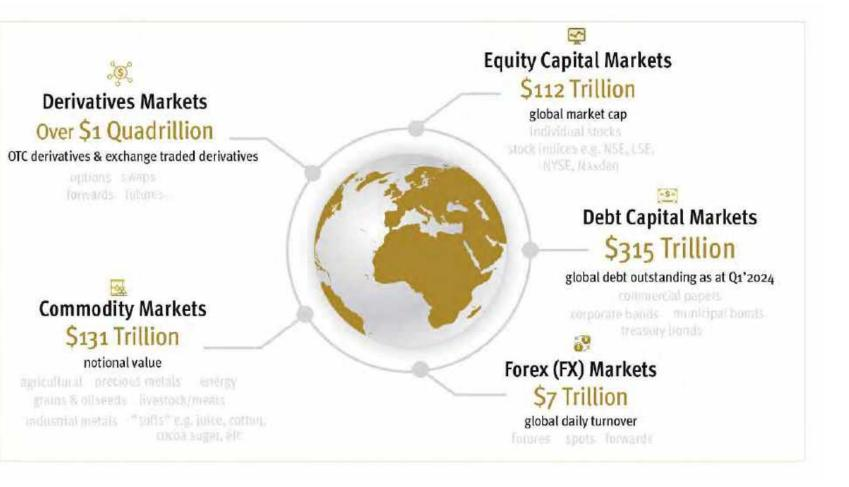
SIB is the first **Money Manager** licensed by the Capital Markets Authority in Kenya. Mansa[×] Fund Profile:

- Min. Investment: KES. 250,000 (\$2,500)
- Min. Top Up: KES. 100,000 (\$1,000)
- Lock In Period: 6 Months
- Financial Services Charge 5% p.a. prorated over 365 days
- Performance Fee: 10% above
 Hurdle Rate
 - Mansa^X KES Hurdle Rate: **25%**
 - Mansa^X USD Hurdle Rate: **15%**
- Custodian: I&M Bank (Mansa^x Fund KES & Mansa^x Fund USD)
- Withdrawals: **2 3 working days**
- AUM KES. 27.9Bn (Mansa^X KES) &

USD. 38.6Mn (Mansa^X USD) As at 30TH Jun 2024



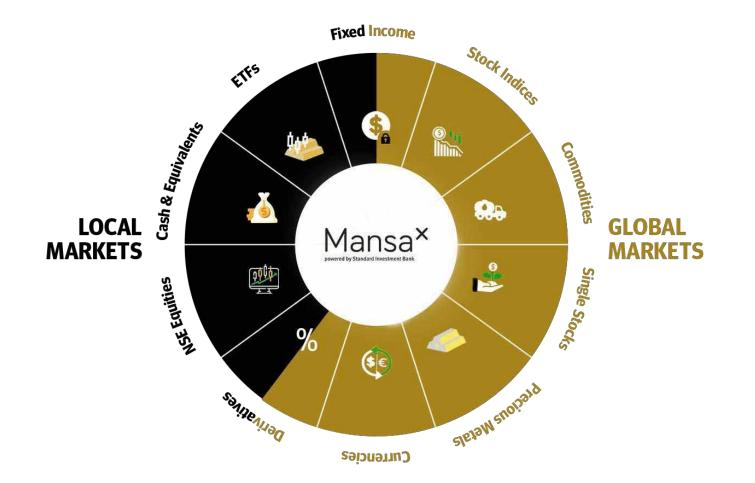
Global Markets Potential: The opportunity for Mansa^x investors





Mansa×

Mansa^x Asset Classes





Fund Benefits

Diversification from traditional asset classes of Kenyan equities, Kenyan fixed income and real estate

24-hour Market: Sydney, Tokyo, Nairobi, London and New York

Dollar Return: Potentially adjusts for KES depreciation and inflation

Leverage: Ability to trade amounts larger than your capital

Trading Opportunities: Whether the markets are moving up or down, the funds have opportunities to make money

Liquidity: Investors can easily access their funds after the initial 6month lock-in period

Local presence: both online money manager and online brokers based in Kenya



Mansa×

Risk Management

Well defined Investment Process

- Asset Class Limits
- Sector, Industry and Geography Limits
- Dealer Limits
- Intraday and Overnight Limits
- Investment Committee
- Trustee Oversight
- Regular Regulator Audits



Mansa×

In H1 2024 Mansa^x Fund - KES delivered

21.22%

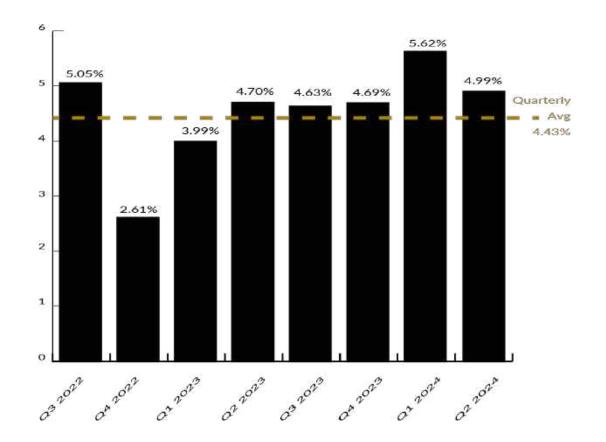
Annualized Net Annual Returns

(Actual Net H1 Returns: 10.61%)

Source: SIB Global Markets



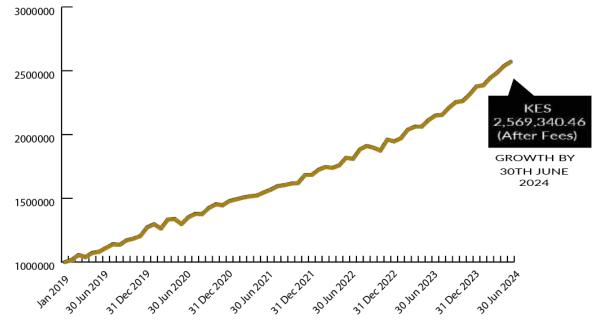
Mansa^x KES Fund 24-Month Quarterly Summary



Source: SIB Global Markets



KES. 1M earned 1,569,340.46 net return in 66 months



*PAST PERFORMANCE IS NO GUARANTEE OF FUTURE PERFORMANCE

Source: SIB Global Markets



In H1 2024 Mansa^x Fund - USD delivered

12.82%

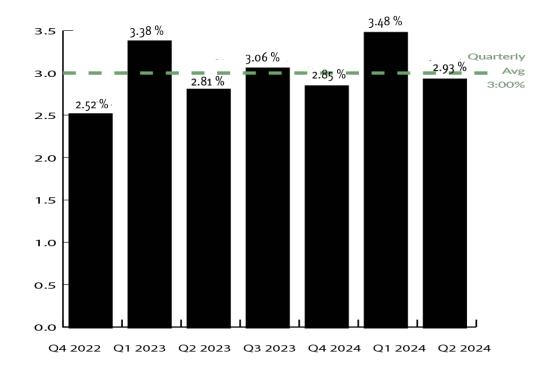
Annualized Net Annual Returns

(Actual Net H1 Returns: 6.41%)

Source: SIB Global Markets



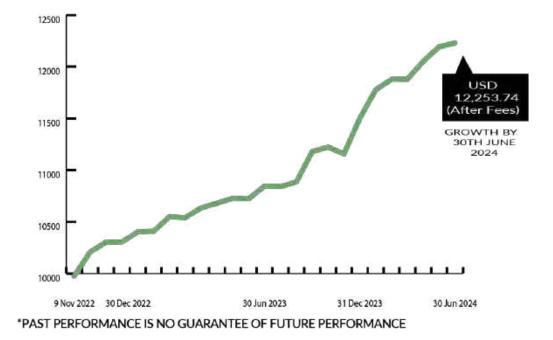
Mansa^x USD Fund 21-Month Performance Update



Source: SIB Global Markets



USD 10k earned \$2,253.74 net return in 21 months

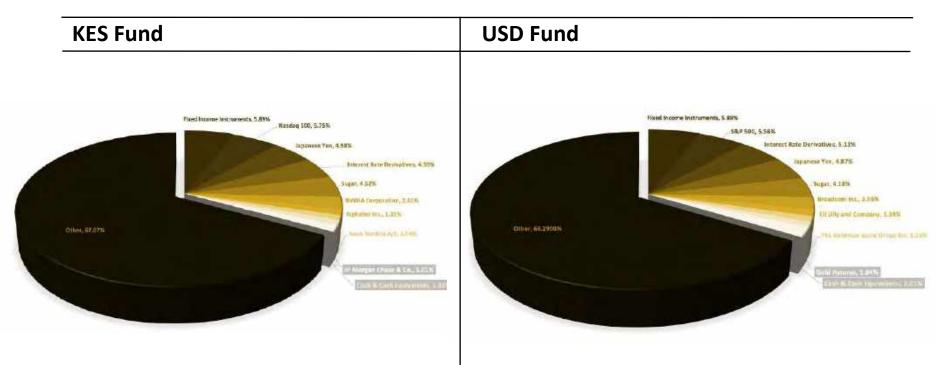


Source: SIB Global Markets





Top 10 Holdings Q2'2024





Should I Invest in Mansa^x KES or USD?

Mansa^x Fund USD and KES Performance cannot be compared because dollar value and the KES value are not at par.

It is advisable to invest in the same currency as your investable amount, so that you avoid currency exchange risk.

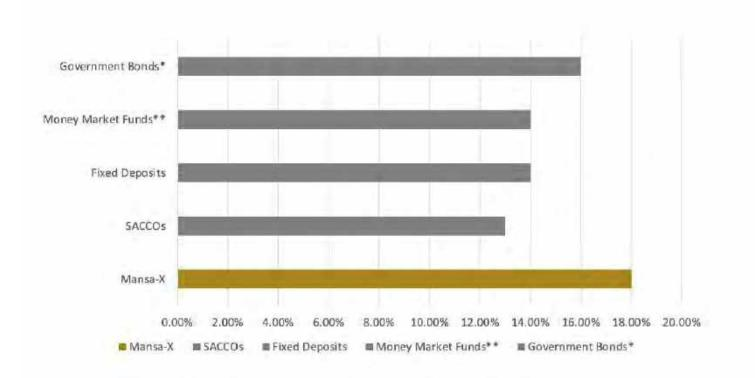
We do not determine the currency exchange rate. Converting in order to invest in a foreign currency can translate to a gain or loss in the long run.



Return on Mansa^x vs Other Investments

Mansa×

Average Net Return Per Annum



* Average return on 1-year govt bond in 2023

** Average of top 5 SACCOs/Money Market Funds in Kenya in 2023



Requirements to Open a Mansa^X Account

Personal/joint account:

- i. Valid ID/Passport
- ii. Utility bill or copy of original KRA PIN Certificate
- iii. Passport-sized photograph
- iv. Copy of bank statement (single page), ATM front side copy or canceled cheque leaf
- v. Completed personal/joint account opening form

Corporate account:

- i. Certificate of incorporation and copies of ID/Passport of directors and shareholders
- ii. Utility bill or copy of original KRA PIN Certificate
- iii. Copy of bank statement (single page), ATM front side copy or canceled cheque leaf
- iv. Board resolution confirming all signatories
- v. Share certificate (CR12, W8 BEN)
- vi. Completed corporate account opening form







Regulated by the Capital Markets Authority

Our Offices

JKUAT Towers (Formerly ICEA Building) 16th Floor Kenyatta Avenue, Nairobi, Kenya

Tel: +254 20 222 0225, +254 20 227 7000, +254 20 227 7100

Email: clientservices@sib.co.ke